SHARP



GENERAL DESCRIPTION

SHARP's NE-L5E2E photovoltaic module is designed for large electrical power requirements. Based on the technology of crystal silicon solar cells cultivated for over 35 years, this module has superb durability to withstand rigorous operating conditions and is suitable for grid connected systems.

FEATURES

- High-power module (125W) using 125mm square multi-crystal silicon solar cells with 13.3% module conversion efficiency.
- 2 Photovoltaic module with bypass diode minimizes the power drop caused by shade.
 - Anti Reflection Corting and BSF (Back Surface Field) structure to improve cell conversion efficiency: 14.7%.
- 3 Using white tempered glass, EVA resin, and a weatherproof film along with an aluminum frame for extended outdoor use
- 4 High-voltage output for grid-connected system
- 5 Output terminal: Lead wire with waterproof connector

SPECIFICATIONS

| G II | Multi-crystalline silicon solar cells, | | |
|------------------------------|--|--|--|
| Cell | 125mm square | | |
| No. of cells and connections | 54 in series | | |
| Application | High voltage system | | |
| Maximum system voltage | DC 600V | | |
| Series fuse rating | 10A | | |
| Maximum power | 118.7 W (Min.) | | |
| Dimensions | 1190 × 792 × 46mm | | |
| Weight | 12.5kg | | |

ABSOLUTE MAXIMUM RATINGS

| Parameters | Rating | Unit |
|------------------------------|------------|------|
| Operating temperature | -40 to +90 | °C |
| Storage temperature | -40 to +90 | °C |
| Dielectric voltage withstood | 2200 max. | V-DC |

OUTPUT TERMINAL

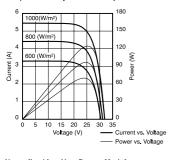
| Type of output terminal | Lead wire with connector |
|-------------------------|--------------------------|

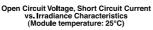
ELECTRO-OPTICAL CHARACTERISTICS

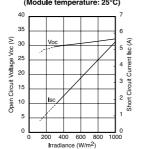
| Model | | NE-L5E2E | | | |
|------------------------------------|--------|----------|-------|------|--------------------------------------|
| Parameters | Symbol | Min. | Тур. | Unit | Condition |
| Open circuit voltage | Voc | _ | 32.3 | V | Irradiance: 1000 W/m ² |
| Maximum power voltage | Vpm | _ | 26.0 | V | |
| Short circuit current | Isc | _ | 5.46 | A | |
| Maximum power current | Ipm | _ | 4.80 | A | Madula |
| Maximum power | Pm | 118.7 | 125.0 | W | Module temperature: 25°C |
| Encapsulated solar cell efficiency | ης | _ | 14.7 | % | |
| Module efficiency | ηm | _ | 13.3 | % | |

CHARACTERISTICS

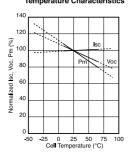
Current, Power vs. Voltage Characteristics (Module temperature: 25°C)



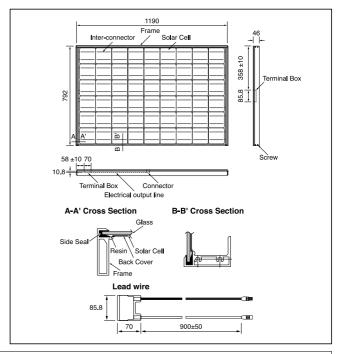




Normalized Isc, Voc, Pm vs. Module Temperature Characteristics



OUTLINE DIMENSIONS



In the absence of confirmation by specification sheets, SHARP takes no responsibility for any defects that may occur in equipment using any SHARP products shown in catalogs, data books, etc. Contact SHARP in order to obtain the latest specification sheets before using any SHARP products.

APPLICATIONS

- Grid connected residential systems
- Office buildings
- Solar power stations
- Solar villages
- Villas, mountain cottages
- Pumps
- Lighting equipment
- Traffic signs
- Radio relay stations
- Beacons



[•] Specifications are subject to change without notice.