Smart Module

Monocrystalline PERC Module with Half-Cut Cell Technology and Integrated Power Optimizer

SPV370-R60DWMG-6M4Cxx, SPV375-R60DWMG-6M4Cxx



SMART MODULE

PV to grid solution including full service from SolarEdge

- Easy installation with module pre-assembled power optimizer
- Optimized energy output by constantly tracking the maximum power point (MPPT) of each module individually
- Module-level voltage shutdown for installer and firefighter safety
- Full visibility of system performance from module to grid

- Superior quality control with full automatic production line
- Excellent mechanical loading and shock resistance performance
- Elegant design with black frame
- 25 years module and performance warranty
- Specifically designed to work with SolarEdge inverters



^{*}Applicable for P/N SPV37x-R60DWMG-6M4Cxx

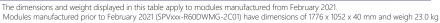
/ Smart Module

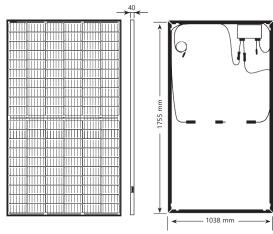
Monocrystalline PERC Module with Half-Cut Cell Technology and Integrated Power Optimizer

SPV370-R60DWMG-6M4Cxx, SPV375-R60DWMG-6M4Cxx

MODULE ELECTRICAL PROPERTIES Applicable to SPV with P/N	SPV370-R60DWMG-6M4Cxx	SPV375-R60DWMG-6M4Cxx		
STC ⁽¹⁾				
Module Power	370	375	W	
Max. Power Voltage (Vmp)	33.95	34.10	V	
Max. Power Current (Imp)	10.91 11.01		А	
Open Circuit Voltage (Voc)	41.72 41.89		V	
Short Circuit Current (Isc)	11.32	11.43	А	
Maximum System Voltage	1000			
Maximum Series Fuse Rating	20			
Module Efficiency	19.80 20.07		%	
Power Measurement Tolerance	0 ~ +5		W	
NOCT ⁽²⁾				
Module Power	277	281	W	
Max. Power Voltage (Vmp)	31.17 31.30		V	
Max. Power Current (Imp)	8.90	8.98	А	
Open Circuit Voltage (Voc)	38.86 39.02		V	
Short Circuit Current (Isc)	9.30 9.39		А	

MODULE MECHANICAL PROPERTIES				
Cells	120 (6 x 20)			
Cell Type	Monocrystalline PERC			
Cell Dimensions	166 x 83	mm		
Dimensions (L x W x H)	1755 x 1038 x 40*	mm		
Front Side Maximum Load (Snow)	5400	Pa		
Rear Side Maximum Load (Wind)	2400	Pa		
Weight (with Power Optimizer)	22*	kg		
Front Glass	3.2mm, coated tempered glass			
Frame	Black anodized aluminium			
Junction Box	IP68, three diodes			
Connector Type	Staubli MC4			
Operating Temperature	-40 to +85	°C		
Packaging Information (units per pallet)	26			





CERTIFICATIONS & WARRANTY		
Module Certifications	IEC61215:2016, IEC61730:2016, AU listing CEC, Ammonia, PID, Salt-mist	
Product Warranty	Power Optimizer — 25-year warranty, Module — 25-year warranty	
Output Warranty of Pmax	25-year linear module warranty ⁽³⁾	
TEMPERATURE CHARACTERISTICS		
Temperature Coefficient Power (Pm)	-0.364	%/°C
Temperature Coefficient Voltage (Voc)	-0.281	%/°C
Temperature Coefficient Current (lsc)	0.039	%/°℃

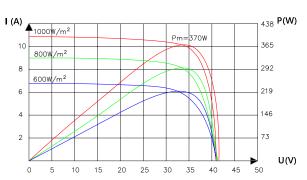
45 ± 2

- (1) STC: Irradiance 1000 W/m², Cell Temperature 25°C, Air Mass AM1.5
- (2) NOCT: Irradiance at 800 W/m², Ambient Temperature 20°C, Wind Speed 1 m/s (3) 1st year: 98%, 84.8% power output over 25 years

Operating Cell Temperature (NOCT)



Panel I-V Curve (SPV370-R60DWMG-6M4Cxx)



/ Smart Module

Monocrystalline PERC Module with Half-Cut Cell Technology and Integrated Power Optimizer

SPV370-R60DWMG-6M4Cxx, SPV375-R60DWMG-6M4Cxx

POWER OPTIMIZER PROPERTIES	SPV37x-R60DWMG-6M4Cxx	
Applicable for P/N INPUT		
Rated Input DC Power	440	l w
Absolute Maximum Input Voltage (Voc at		
lowest temperature)	60	Vdc
MPPT Operating Range	8 - 60	Vdc
Maximum Short Circuit Current (Isc)	14.5	Adc
Maximum Efficiency	99.5	%
Weighted Efficiency	98.6	%
Overvoltage Category	II	
OUTPUT DURING OPERATION (POWE	R OPTIMIZER CONNECTED TO OPERATING SOLAREDGE INVERTER)	,
Maximum Output Current	15	
Maximum Output Voltage	60	Vdc
OUTPUT DURING STANDBY (POWER INVERTER OFF)	OPTIMIZER DISCONNECTED FROM SOLAREDGE INVERTER OR SOLAI	REDGE
Safety Output Voltage per Power Optimizer	1 ± 0.1	Vdc
STANDARD COMPLIANCE		,
EMC	FCC Part 15 Class B, IEC61000-6-2, IEC61000-6-3, CISPR11, EN-55011	
Safety	IEC62109-1 (class II safety), UL1741	
RoHS	Yes	
Fire Safety	VDE-AR-E 2100-712:2013-05	
INSTALLATION SPECIFICATIONS		1
Output Connector	MC4	
Output Wire Length	(+) 2.3, (-) 0.10	
Operating Temperature Range	-40 to +85	
Protection Rating	IP68 / NEMA6P	
Relative Humidity	0 - 100	%

PV System Design Using a SolarEdge Inverter	Single Phase HD-Wave	Single Phase	Three Phase	Three Phase for 277/480 Grid	
Minimum String Length (Power Optimizer) ⁽⁴⁾	8	1	16	18	
Maximum String Length (Power Optimizers)	25		50		
Maximum Power per String	5700	5250	11250 ⁽⁵⁾	12750 ⁽⁶⁾	W
Parallel Strings of Different Lengths or Orientations	Yes				

^{*} It is not allowed to mix SPVxxx-R60DWMG-2M2Cxx and SPVxxx-R60DWMG-6M4Cxx in new installations

⁽⁴⁾ Smart modules cannot be used with the SE3K three phase inverter (available in some countries; refer to the three phase inverter SE3K-SE10K datasheet)
(5) For the 230/400V grid: it is allowed to install up to 13,500W per string when the maximum power diference between each string is 2,000W
(6) For the 277/480V grid: it is allowed to install up to 15,000W per string when the maximum power diference between each string is 2,000W