MS(435-460)MB-72H N-Type

435/440/445/450/455/460 WP







High customer value

- · Lower LCOE (Levelized Cost Of Energy), reduced BOS (Balance Of System) cost, shorter payback time
- Lower guaranteed first year and annual degradation
- · Designed for compatibility with existing mainstream system
- · Higher return on Investment



High energy yield

- Excellent IAM(Incidet Angle Modifier) and low irradiation performance, validated by 3rd party certifications
- The unique design provides optimized energy production under inter-rowshading conditions



High reliability

- · Minimized micro-cracks with innovative non-destructive cutting technology
- · Ensured PID resistance through cell process and module material control
- · Resistant to harsh environments such as salt, ammonia, sand, high temperature and high humidity areas
- Mechanical performance up to 5400 Pa positive load and 2400 Pa negative load
- · Class-C fire safety test passed







On-grid residential roof-tops

On-grid commercial/ industrial roof-tops



High power up to 460W

- Large area cells based on 166mm N-Type silicon wafers and 1/2cut cell technology
- Up to 21.1% module efficiency with high density interconnect technology
- · Multi-busbar technology for better light trapping effect lower series resistance and improved current collection
- · N-type solar cells, lower light-induced attenuation, longer life.























MAXIMUM EFFICIENCY

21.1%


POSITIVE POWER TOLERANCE

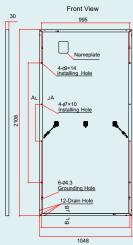
~+5W



Maysun Solar

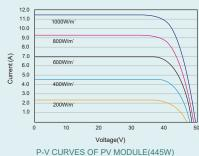
DIMENSIONS OF PV MODULE(mm)

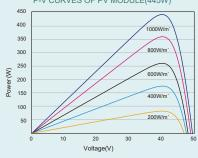






I-V CURVES OF PV MODULE(445W)





ELECTRICAL DATA (STC)

Peak Power Watts-P _{MAX} (Wp)*	435	440	445	450	455	460
Power Tolerance-P _{MAX} (W)	0 ~ +5					
Maximum Power Voltage-V _{MPP} (V)	40.5	40.7	40.8	41.0	41.2	41.3
Maximum Power Current-IMPP (A)	10.74	10.82	10.90	10.98	11.06	11.13
Open Circuit Voltage-Voc (V)	49.0	49.2	49.4	49.6	49.8	50.0
Short Circuit Current-Isc (A)	11.31	11.39	11.46	11.53	11.61	11.68
Module Efficiency η m (%)	20.0	20.2	20.4	20.7	20.9	21.1

STC: Irradiance 1000W/m², Cell Temperature 25°C, Air Mass AM1.5. *Measuring tolerance: ±3%.

ELECTRICAL DATA (NOCT)

Maximum Power-P _{MAX} (Wp)	328	332	336	340	344	347
Maximum Power Voltage-V _{MPP} (V)	38.2	38.4	38.5	38.7	38.9	39.1
Maximum Power Current-I _{MPP} (A)	8.60	8.66	8.71	8.77	8.84	8.89
Open Circuit Voltage-Voc (V)	46.1	46.3	46.5	46.6	46.8	47.0
Short Circuit Current-Isc (A)	9.11	9.18	9.24	9.29	9.36	9.41

NOCT: Irradiance at 800W/m² , Ambient Temperature 20°C, Wind Speed 1m/s.

MECHANICAL DATA

Solar Cells	Monocrystalline
Cell Orientation	144 cells
Module Dimensions	2108 ×1048× 30 mm (82.99×41.26×1.18 inches)
Weight	24 kg
Glass	3.2 mm (0.13 inches), High Transmission, AR Coated Heat Strengthened Glass
Encapsulant Material	EVA/POE
Backsheet	White
Frame	30 mm(1.18 inches) Silver, anodized aluminium alloy
J-Box	IP 68 rated (3 bypass diodes)
Cables	Photovoltaic Technology Cable 4.0mm² (0.006 inches²) Portrait: N 300mm/P 300mm(11.2/11.2 inches) Length can be customized
Connector	MC4 Compatible

*Please refer to regional datasheet for specified connector

TEMPERATURE RATINGS

NOCT(Nominal Operating Cell Temperature)	43°C (±2°C)
Temperature Coefficient of P _{MAX}	- 0.34%/°C
Temperature Coefficient of Voc	- 0.25%/°C
Temperature Coefficient of Isc	0.04%/°C

WARRANTY

15 year Product Workmanship Warranty
25 year Power Warranty
2.5% first year degradation
0.5% Annual Power Attenuation

*Please refer to product warranty for details.

MAXIMUMRATINGS

Operational Temperature	- 40 ~ +85°C
Maximum System Voltage	1500V DC (IEC)
	1000V DC (IEC)
Max Series Fuse Rating	20A

PACKAGING CONFIGUREATION

Modules per pallet: 37+42 pieces

Modules per 40' container: 869 pieces



CAUTION: READ SAFETY AND INSTALLATION INSTRUCTIONS BEFORE USING THE PRODUCT.

© 2021 Maysun Solar Co.,Ltd. All rights reserved. Specifications included in this datasheet are subject to change without notice.

Website: www.maysunsolar.com