# Tigo is dedicated to your success

# More customers

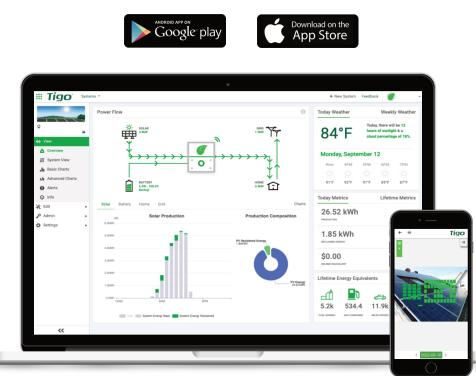
- Install more sites in less time
- Serve more sites with the same equipment (shaded, mixed orientations, large & small, etc.)
- Provide the features your solar customers want and get more referrals

# Lower operational expenses

- Single solution from installation to post commissioning monitoring
- Simplify inventory management with a modular battery system
- Reduce truck rolls by remotely diagnosing issues

# Unified by the Tigo Energy Intelligence (EI) platform

The most powerful solar commissioning and monitoring solution available



Reduce truck rolls and get peace of mind that your systems are performing the way you designed and installed it. Benefits of the Tigo Energy Intelligence platform include:

- Maximize site uptime Get real-time performance and safety alerts so you can quickly return the site to normal operation. More uptime = more energy
- Minimize O&M costs Detect system, • string, and module level issues to remotely pinpoint and diagnose issues before rolling a truck. Fewer truck rolls = more savings.
- Enhance the customer experience Gain fleet level visibility using a single monitoring platform. Happier customers = more referrals.
- Commission the complete system in <10 minutes with the Tigo EI App.





Tigo

Tigo

Tigo

# EI Energy Storage Single Phase

Tigo EI (Energy Intelligence) is a complete energy storage system that easily expands to accommodate customer's ever changing needs. The Tigo EI Battery stacks 3kWh blocks, easily allowing up to 12kWh of total energy. The Tigo EI Link is the keystone of the EI System. It is the communications hub and points for all grid, inverter, PV and battery connections. When paired with Tigo TS4 Flex MLPE, module level monitoring, optimization, and fire safety features can all be achieved with Tigo communications already built in.

# Features

- Powered by Tigo TS4 optimizers for maximizing flexibility with module design
- Supporting 150% oversized PV power

# Tigo



- Providing back-up, time of use, and energy management
- Fast Charging and high discharge current from battery
- Responding time less than 10ms
- Remote Monitoring and over the air upgrade
- Working in full load under extreme cold condition
- Fast installation and commissioning
- Industry leading warranty



Powered by Tigo Energy Intelligence



### **EI Inverter**

DC Input	TSI-3K1D	TSI-5K1D	TSI-6K1D	
Max PV input power (W)	4500	7500	9000	
Max PV input voltage (V)		600		
Startup voltage (V)		90		
MPPT operating voltage (V)		70 - 550		
Number of MPPT trackers/strings per MPPT		2/1		
Max input current per input (Imp/Isc) (A)		16/20		
AC input & output				
Nominal AC output power (W)	3000	5000*	6000	
Max AC output apparent power (VA)	3300	5500	6600	
Nominal/Max AC output current (A)	13/14.4	21.7/23.6	26.1/28.6	
Max AC input apparent power (VA)	6300	9200	9200	
Max AC input current (A)	27.4 40		40	
Nominal AC voltage (V)		220/230/240		
Grid frequency (Hz)		50/60		
Power factor		0.8 leading - 0.8 lagging	9	
THDi (%) *4600W for VDE4105	<2			
Battery data				
Battery Type		LiFePO <sub>4</sub> (LFP)		
Battery voltage range (V)	80 - 480			
Max continuous charge/discharge (A)		30/30		
Off-grid output (with battery)				
Nominal output power (W)	3000	5000	6000	
Peak apparent power	3600, 1h	6000, 1hr	7200, 10min	
Max continuous current (A)	13	21.7	26.1	
THDv		<2%		
Switch over time (ms)	<10			
System Data				
Max/Euro efficiency (%)		97.6/97.0		

Max/Euro efficiency (%)	97.6/97.0		
Battery charge/discharge efficiency (%)	97.0		
Standby consumption @ Night (W)	<3		
Protection rating	IP65		
Operating temperature (°C)	-35° - 60° (derating >45°)		
Storage Temperature (°C)	-40° - 70°		
Max operating altitude	<3000m		
Humidity	0 - 100% non-condensing		
Noise emission (dB)	<30		
Cooling	Natural convection		
Dimensions (WxHxD) (mm)	482x417x181		
Weight (kg)	22		
Communications	RS485, Ethernet, WiFi, LCD interface, Tigo EI App		

Standard	
Safety	EN/IEC62109-1/-2
EMC	EN61000-6-1/2/3/4; EN6100-3-2/3/11/12
Certification	VDE4105/G98/G99/AS477/EN50549-1:2019/CEI 0-21/IEC61727/ RD1699/UNE 206007-1/NRS 097-2/VDE0124

# EI Link

PV TSS-1P	
Max PV input power (Vdc)	600
Max Short circuit current, inputs A/B (A)	20/20

# Battery

80 - 480 Battery voltage range (V) Max. Charge/discharge current (A) 30/30

# On Grid (Inverter)

Rated voltage (Vac), Frequency (Hz) 220/230/240, 50/60 Max. Grid (Inv) input/output current (A) 32/32

### Off-grid (Inverter)

Rated voltage (Vac), Frequency (Hz) 220/230/240, 50/60 Max. current (A) 32

### Grid (Utility)

Rated voltage (Vac), Frequency (Hz) 220/230/240, 50/60 60/60 Max. input/output current (A)

#### Load

Rated voltage (Vac), Frequency (Hz) 220/230/2405, 50/60 Max. input/output current (A) 60

### Enviromental limit

Degree of protection	IP54	
protection class	Class I	
Operating temperature (°C)	-35° to 60° (derating above 45°)	
Storage temperature (°C)	-40° to 70°	
Relative Humidity (%)	100	
Max Altitude (m)	3000	
Overvoltage catergory	III(AC), II(DC)	

### Other Cooling concept

Dimensions and Weight Dimensions (WxHxD) (mm) 482 x 437 x 184.5 Net Weight (kg) 10


Nature convection

## **EI Battery**

	TSB-3	TSB-6	TSB-9	TSB-12
Norminal Voltage (V)	102.4	204.8	307.2	409.6
Operating voltage range (V)	90-116	180-232	270-348	360-464
Total Energy (kWh)	3	6.1	9.2	12.2
Usable energy <sup>1</sup> (kWh)	2.7	5.5	8.3	10.9
Normal power (kW)	2.5	5.1	7.6	10.2
Max. Power (kW)	3	6.1	9.2	12.2
Max. charge/discharge current (A)	30			
Battery efficiency (%)	95			
Cycle life (90% DoD)	6000 cycles			
Available charge/discharge temperature range (°C)	-30 to 50			
Storage temperature (°C)	-20 to 50 (3 months)			
Relative humidity (%)	0 - 100			
Max altitude (m)	3000			
Degree of protection	IP65			
Battery to inverter	RS485/CAN2.0			
Battery to battery/BMS	CAN 2.0			
Certifications	CE/IEC62169/UN38.2/IEC62040/UKCA			
Hazardous materials	Class 9			
Dimensions (WxHxD) (mm)	EI BMS: 482*173.5*153x153			
	TSB : 482.5*471.5*153			
Net Weight (kg)	EI BMS: 7.5kg			
	TSB: 34.5 per battery enclosure			

1) 2) EI BMS: one EI BMS can connect up to 4 TSB3

### Single Phase energy storage configurations:



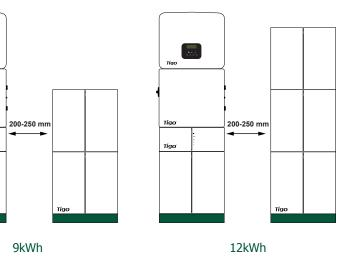


3kWh

6kWh

тідо

Tigo Tigo



PN: 002-00114-00 | Rev. 1.0 | 2022.10.11