
## YGE 72 CELL SERIES 2



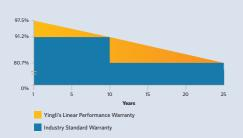


19.6%

10 YEAR
PRODUCT WARRANTY

**0-5W**POWER TOLERANCE

### 25 Years Linear Warranty



YINGLISOLAR.COM

# IMPROVED POWER NEVER SETTLE FOR LESS

Independently tested for proven product quality and long-term reliability. Millions of PV systems installed worldwide demonstrate Yingli's industry leadership.



#### **Higher Durability**

The multi-busbar design can decrease the risk of the cell micro- cracks and fingers broken.



#### **High Power Density**

High conversion efficiency and more power output per square meter, by lower series resistance and improved light harvesting.



#### **PID Resistant**

Tested in accordance to the standard IEC 62804, our PV modules have demonstrated resistance against PID (Potential Induced Degradation), which translates to security for your investment.



#### **Advanced Glass**

Our high-transmission glass features a unique anti-reflective coating that directs more light on the solar cells, resulting in a higher energy yield.

#### **Yingli Green Energy**

Yingli Green Energy Holding Company Limited, known as "Yingli Solar," is one of the world's leading solar panel manufacturers with the mission to provide affordable green energy for all. Yingli Solar makes solar power possible for communities everywhere by using our global manufacturing and logistics expertise to address unique local challenges.

## YGE 72 CELL SERIES 2

#### **ELECTRICAL PERFORMANCE**

Electrical parameters at	Standard Test Conditions (STC)							
Module type				YLxxxP-35b (xxx=Pmax) YLxxxP-35b 1500V (xxx=Pmax)				
Power output	P <sub>max</sub>	W	345	340	335	330	325	320
Power output tolerances	P <sub>max</sub>	W	0/+5					
Module efficiency	η	%	17.7	17.5	17.2	17.0	16.7	16.5
Voltage at P <sub>max</sub>	V <sub>mpp</sub>	V	38.5	38.1	37.7	37.3	36.9	36.5
Current at P <sub>max</sub>	Impp	Α	8.97	8.93	8.89	8.85	8.82	8.78
Open-circuit voltage	V <sub>oc</sub>	٧	46.1	45.9	45.7	45.6	45.4	45.2
Short-circuit current	l <sub>sc</sub>	Α	9.45	9.41	9.37	9.33	9.29	9.25

STC:  $1000W/m^2$  irradiance,  $25^{\circ}C$  cell temperature, AM1.5g spectrum according to EN 60904-3. Average relative efficiency reduction of 3.3% at  $200W/m^2$  according to EN 60904-1.

Electrical parameters at Nominal Operating Cell Temperature (NOCT)								
Power output	P <sub>max</sub>	W	254.5	250.8	247.1	243.4	239.7	236.0
Voltage at P <sub>max</sub>	V <sub>mpp</sub>	V	35.5	35.1	34.7	34.4	34.0	33.6
Current at P <sub>max</sub>	l <sub>mpp</sub>	Α	7.18	7.14	7.11	7.08	7.06	7.02
Open-circuit voltage	V <sub>oc</sub>	V	42.9	42.7	42.5	42.4	42.2	42.1
Short-circuit current	I <sub>sc</sub>	Α	7.64	7.60	7.57	7.54	7.51	7.47

NOCT: open-circuit module operation temperature at 800W/m² irradiance, 20°C ambient temperature, 1m/s wind speed.

#### THERMAL CHARACTERISTICS

Nominal operating cell temperature	NOCT	°C	45 +/- 2
Temperature coefficient of P <sub>max</sub>	Υ	%/°C	-0.39
Temperature coefficient of $V_{\rm oc}$	$\beta_{\text{Voc}}$	%/°C	-0.30
Temperature coefficient of I <sub>sc</sub>	$\alpha_{lsc}$	%/°C	0.05

#### **OPERATING CONDITIONS**

Max. system voltage	1000V <sub>DC</sub> /1500V <sub>DC</sub>		
Max. series fuse rating *	15A		
Operating temperature range	-40°C to 85°C		
Max. static load, front (e.g., snow)	5400Pa		
Max. static load, back (e.g., wind)	2400Pa		
Max. hailstone impact (diameter / velocity)	25mm / 23m/s		

<sup>\*</sup>DO NOT CONNECT FUSE IN COMBINER BOX WITH TWO OR MORE STRINGS IN PARALLEL CONNECTION

#### CONSTRUCTION MATERIALS

Front cover (material / thickness)	low-iron tempered glass / 3.2mm		
Cell (quantity / material / number of busbars)	72 / multicrystalline silicon / 12 or 5		
Frame (material )	anodized aluminium alloy		
Junction box (protection degree)	≥ IP67		
Cable (length / cross-sectional area)	1100mm / 4mm²		

- Due to continuous innovation, research and product improvement, the specifications in this product information sheet are subject to change without prior notice. The specifications may deviate slightly and are not guaranteed.
- The data do not refer to a single module and they are not part of the offer, they only serve for comparison to different module types.

#### QUALIFICATIONS & CERTIFICATES

IEC 61215, IEC 61730, CE, ISO 9001:2015, ISO 14001:2015, BS OHSAS 18001:2007, SA 8000









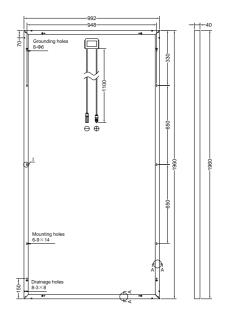
#### **GENERAL CHARACTERISTICS**

Dimensions (L / W / H)	1960mm/992mm/40mm
Weight	22kg

#### PACKAGING SPECIFICATIONS

Number of modules per pallet	27			
Number of pallets per 40' container	24			
Packaging box dimensions (L/W/H)	2000mm / 1140mm / 1145mm			
Box weight	640kg			

#### Unit: mm









**Warning:** Read the Installation and User Manual in its entirety before handling, installing, and operating Yingli Solar modules.

Yingli Partners:

#### Yingli Green Energy Holding Co., Ltd.

service@yingli.com Tel: +86-312-2188055

YINGLISOLAR.COM

